

Plaza Collection


Colours represented are to be used as a guide only. Please refer to manufacturers swatch for a more accurate colour match.

Please note that colour shadings can vary slightly from each roll of fabric. We cannot guarantee a precise match to these samples or between cut lengths and upholstered goods.

PLAZA COVER GUIDE: FIXED BACK ONLY


Please use this guide when ordering the following pieces to clarify cover options.

3 Seater Recliner Sofa (L3M/E, R3X/E)





Recliner Chair (M/E)

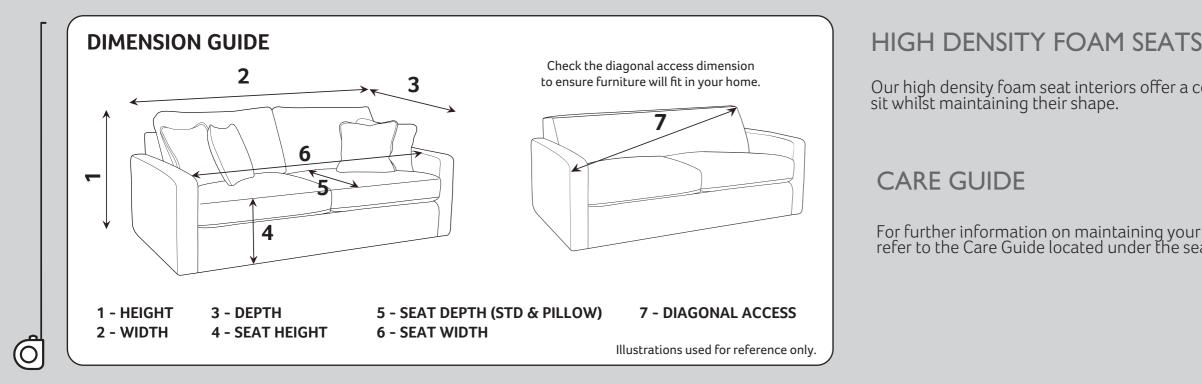


PLAZA DIMENSIONS (CM)

	HEIGHT	WIDTH	DEPTH	SEAT	SEAT DEPTH	SEAT	ACCESS	OUTBACK	ARM HEIGHT	
AVAILABLE PIECES	1	2	3	HEIGHT 4	(STD) 5	WIDTH 6	DIAGONAL 7	HEIGHT 8	9	WEIGHT (KG)
3 SEATER RECLINER (L3M/E, R3M/E)	104	206	96	53	54	N/A	137	92	66	N/A
2 SEATER RECLINER (L2M/E,R2M/E)	104	164	96	53	54	N/A	122	92	66	N/A
RECLINER CHAIR (M/E)	104	109	96	53	54	N/A	135	92	66	N/A

- * Hardwood & composite board frame.
- * Dowelled, screwed, glued & stapled joinery.
- * Available pieces: Manual (M) or Electric (E) recliner actions.

- * High Density foam seats for support and comfort.
- * Fibre Filled backs for added comfort.
- * Super soft filled arm pads for added comfort.



* Serpentine seat springs & silent wire.

* Elasticated back webbing.



Our high density foam seat interiors offer a comfortable and supportive sit whilst maintaining their shape.

For further information on maintaining your furniture, please refer to the Care Guide located under the seat platform.



Leggett & Platt® INCORPORATED

EXAMPLE 2 Series The best just got better.

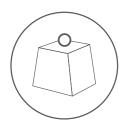


Industry's first! - Tested at 28 stone (400lbs.) total weight capacity

The revolutionary WallHugger[®]mechanism product innovation from Leggett & Platt. This extraodinary metal-to-the -floor mechanism can support up to 28 stone (400lbs.) weight capacity

- 25,000 cycle and impact tested.
- Close-to-wall feature in Full-Recline.
- Manual or Power version available.

Patent-pending technology.



400 lbs. lifecycle-tested for stronger, long lasting mechanisms.



Full-recline can be achieved with the chair 2-3 inches (5-7cm) from the wall.

Sitting Position



Reading/ TV Position



